Webinar; How electronics assembly companies can speed up NPI's with accurate quoting and advanced process engineering 9.11.2021

Jean Paul Dirven
Zone Portfolio Developer, Southern EMEA
Electronics Assembly Software solutions





stricted | © Siemens 2020 | 2020-10-20 | Siemens Digital Industries Software | Where today meets tomorrow

Another Webinar ... Why?



Progress is impossible without change, and those who can't change their minds cannot change anything.

George Bernard Shaw

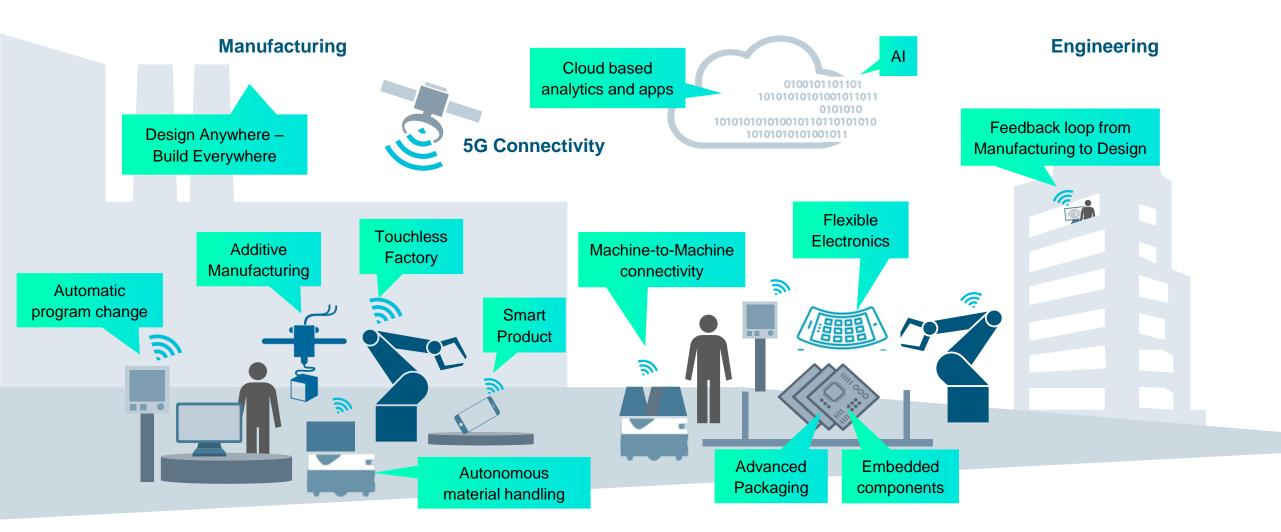




Why?



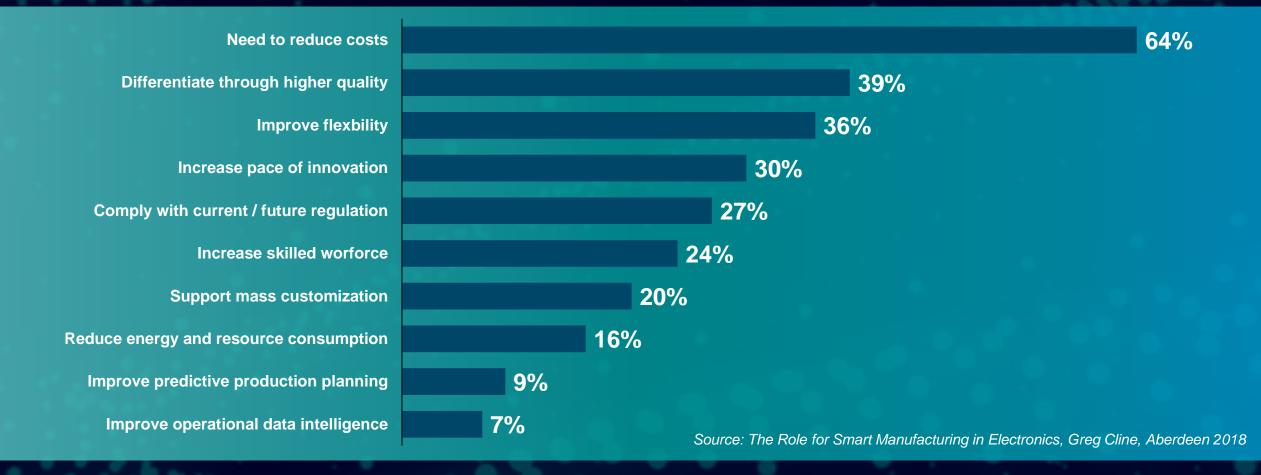
Why? The vision by 2025 – A radical change for manufacturers



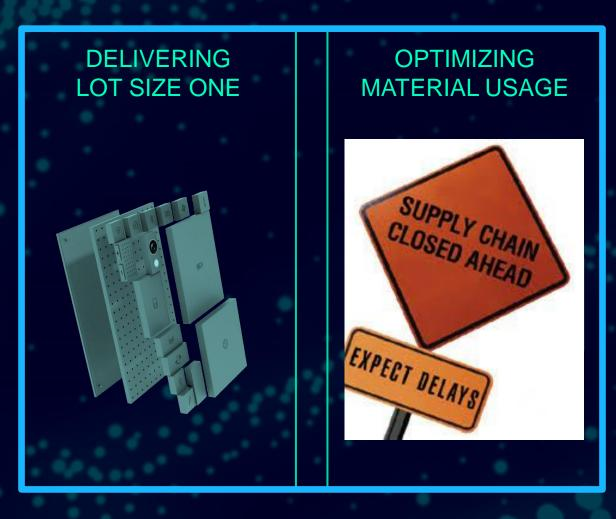


Why? The voice of the analysts for the Electronics Manufacturer

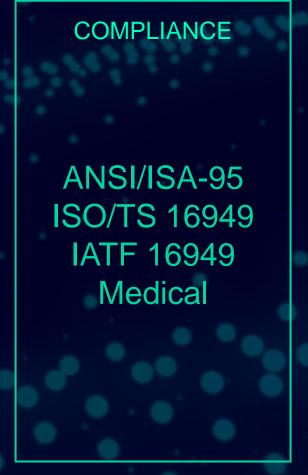
Top pressure on Electronics companies; % of Respondents n = 223



Why? Modern Manufacturing introduces new Challenges







Why?

Basic Logic if Lot sizes are shrinking?

How to generate enough Throughput to make the numbers in case of smaller lot sizes?

How to quote required Materials at the right price, for sure in times of material shortages?

How to keep Production lines up and running?

More Work Orders and NPI's to get the same volume

More Work Orders means more Quotes

More Work Orders means increased Change Overs

Are 'You' prepared to quote faster and keep lines running?



How?



How to do fast and accurate quoting

How to quickly and accurately introduce new products

How to ensure best performance of your equipment

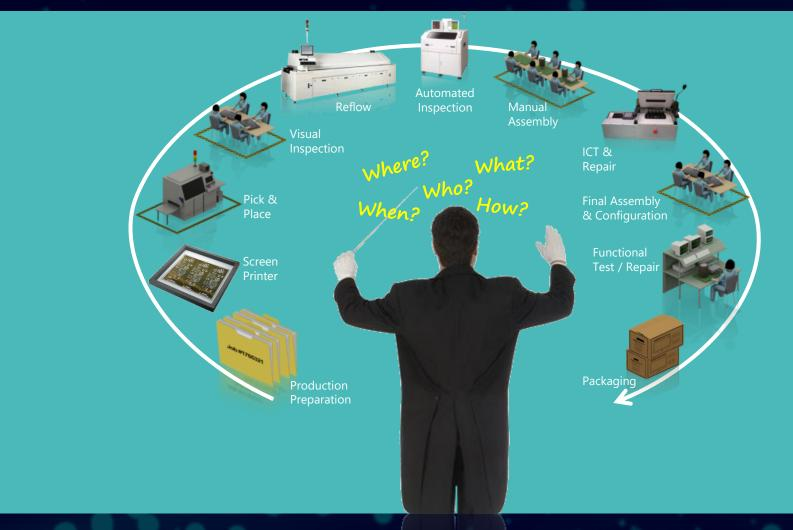
How to easily move products between manufacturing sites



Digitalize BOM Quoting

Accelerate NPI

Increase line utilization



Digitalize BOM Quoting

Accelerate NPI

Increase line utilization

- ✓ Increase efficiency in the process to convert a customer BOM into the Golden Production BOM
- ✓ Fast identification of which materials are available in stock and what to be ordered to execute a work order
- ✓ Find where you can buy the missing parts at the best price under the optimal and preferred conditions

Digitalize BOM Quoting

Accelerate NPI

Increase line utilization

- ✓ Increase engineering efficiency by using a single tool for all process engineering tasks
- ✓ Eliminate redundant preparation work with Learning Libraries (machine shapes, rotation, stencils for different footprints, etc.)
- ✓ Increase efficiency through automation and use of templates (for work instructions, data import parsers, etc.)

Digitalize BOM Quoting

Accelerate NPI

Increase line utilization

- ✓ Maximize off-line preparation to eliminate on-line trial and error delays
- ✓ Allows fast and consistent machine library data generation and maintenance
- ✓ Ability to create family setups to reduce change over time

Digitalize BOM Quoting

Accelerate NPI

Increase line utilization

- ✓ Leverage ODB++ to seamlessly move production between lines and factories – eliminate engineering time and increase quality of end product
- ✓ Allows fast programm portability for any machine platform, including automatic conversion of library data
- ✓ Easy assembly project export/import encrypted for IP protection

How to do fast and accurate quoting

How to quickly and accurately introduce new products

How to ensure best performance of your equipment

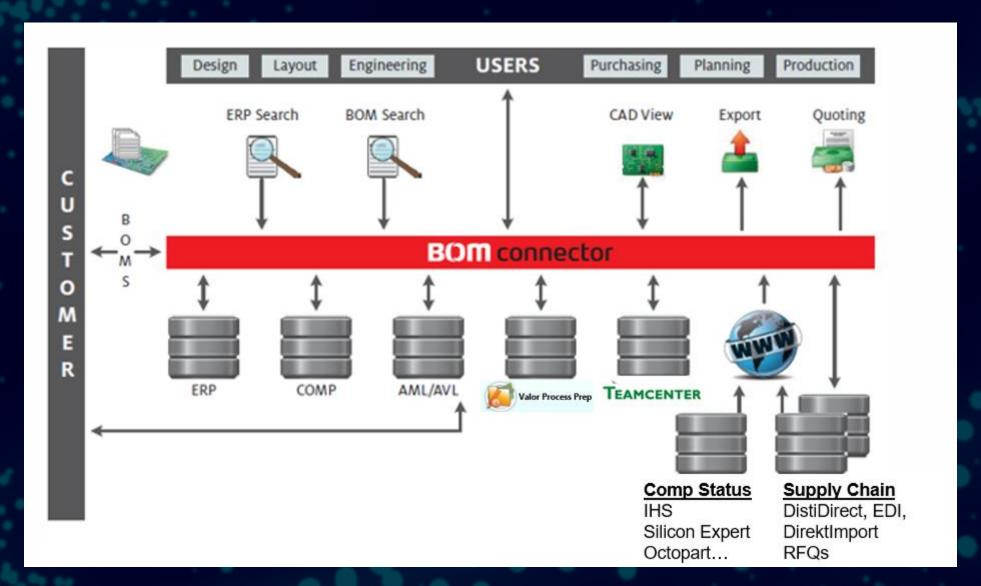
How to easily move products between manufacturing sites



What?



BOM Connector



BOM Scrubber

A scrubber tailored for the electronics market

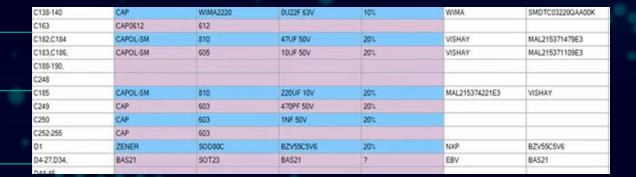
Reader graphically recognizes patterns and variations

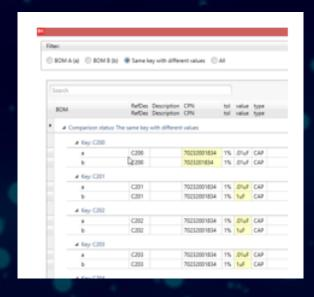
Proper handling of manufacturer part numbers (MPNs)

Export a standard desired format using easy-tocreate templates

BOM / PCB Comparisons & Consistency Check

Check BOM for mistakes (quantity mismatch, part mismatch, etc.)







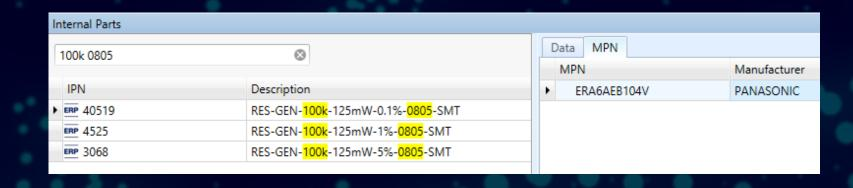
ERP Integration; How it works is less important than why it is needed

The "how" depends on the ERP system

The "why" does not – it links the ERP system directly into the quoting

It helps the user better locate internal component stock

It helps get information back into the ERP system





















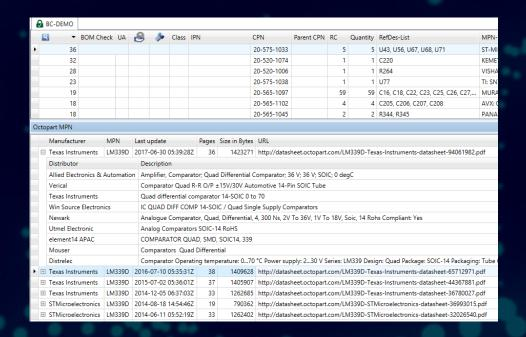


Clean-up & Validity Checking

Clean-up and enhance the customer BOM with information from the ERP system

Add missing information

Check for obsolete parts





Fast search of the Octopart portal

Confirm MPNs are valid

Copy Octopart description to your BOM

Quickly access the Octopart datasheet directly from BOM

Enrich the BOM to make it the Golden BOM

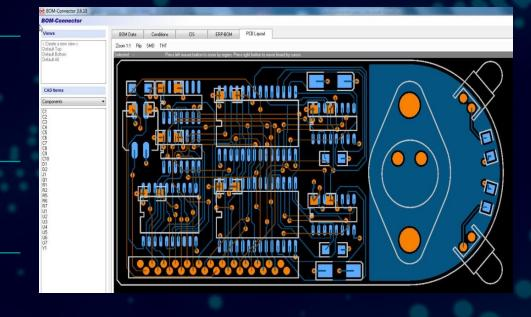
Direct pull of the layout data from within Process Prep

Extract CAD attributes such as Geometry and technology from design and insert into your "Golden BOM"

Cross-link between BOM and design Check for discrepancies

Export a standard desired format using easy-to-create templates

Viewer can search for comps, nets, pins, etc.







Quoting

Get prices from ERP system or directly from your supply chain

DistiDirect checks real-time with distributors such as Digi-Key, Arrow, Future Electronics and others (use of company login and preferred Pricing)

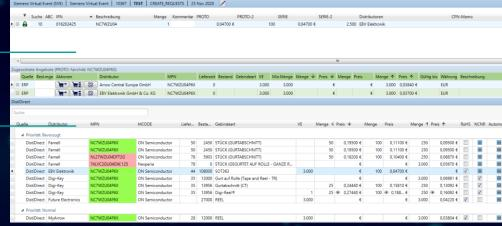
Color-coded displays helps sort through multiple search results

"Best Price" function automatically selects the right supplier for

your project based on your rules

Check for MPN or SKUs and suggest alternates

Reduce quoting time





Components Quoting & Ordering

Send out distributor RFQs with a mouse-click

Link distributor quotes and price lists

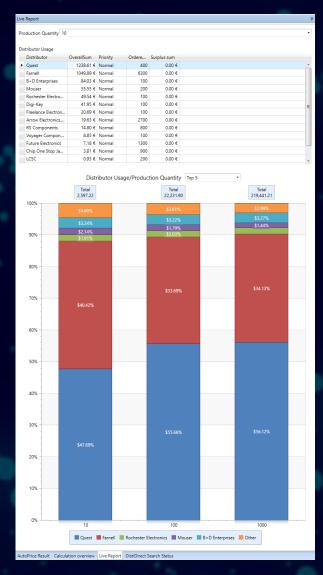
Distributor status maintenance – preferred, "black list" etc.

Purchase quantities and bulk pricing calculated based on production quantities

Distributor report shows breakdown by supplier and assists with consolidation

Support for consignment parts and multiple currencies

Save quotes and prices to the BOM Connector database.





Harmonized process through a single engineering tool

Design



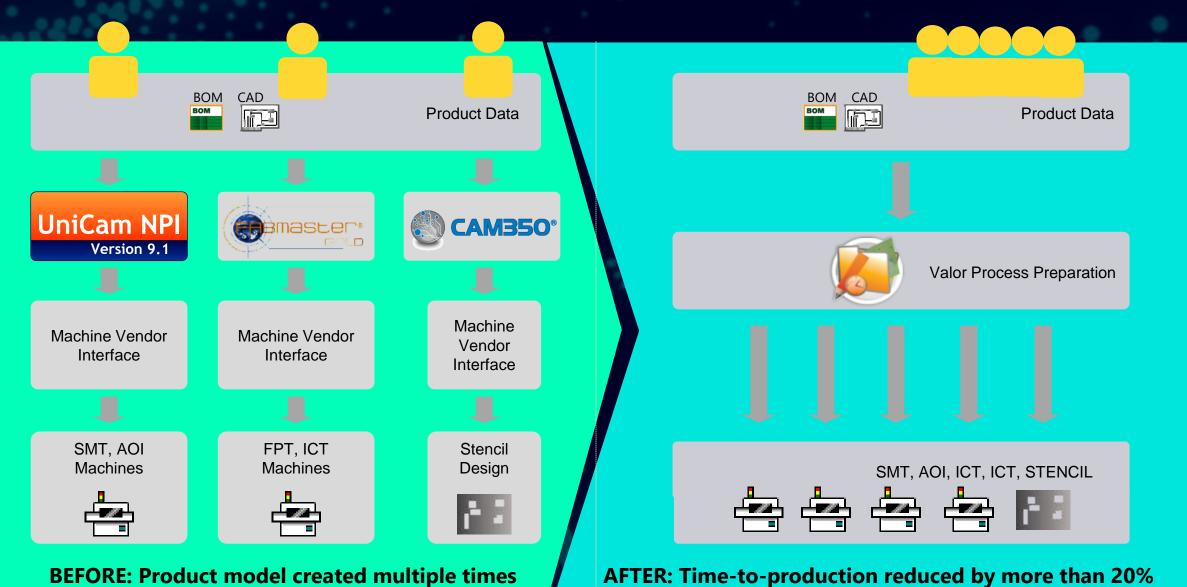
- Product data cannot be transferred directly to the line
- Valor Process Preparation generates manufacturing execution instructions for automated and manual stations, including:
 - ✓ BOM validation
 - ✓ Stencil design
 - ✓ Line balancing
 - ✓ SMT, Test and Inspection programming
 - ✓ Generation of documentation work instructions

Manufacturing

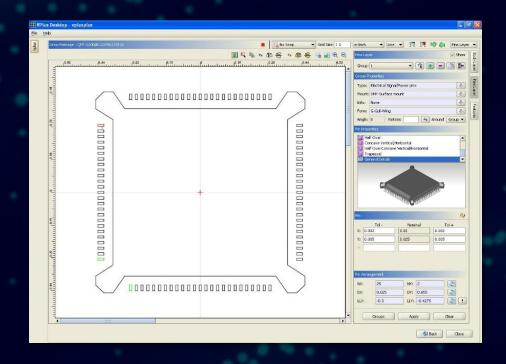


Harmonized process through a single engineering tool

Unrestricted | © Siemens 2021 | 2021-11-09 | Siemens Digital Industries Software | Where today meets tomorrow.



Harmonized process through a single engineering tool Valor Parts Library (VPL), Physical Components Library



| | Item | CPN | Manufacturer (| MPN | VPL-Package |
|-----|--------|--------------|----------------|---------------------|--------------------|
| | Icciii | Criv | Manaracture | | |
| 1 | 1 | G8316005-244 | KEMET | C1210C22K5RAC-LWR | DSO-C2/X-L60W32T25 |
| 2 | | | WALSIN | 1210B22K5KKCT-CRM | DSO-C2/X-L60W31T3 |
| 0.4 | | | AVX | 10125C224KATA2A-KOL | DSO-C2/X-L64W25T3 |

ISO9001-certified library covering over 35 millions part numbers

- Accurate shape data
- Pin contact area
- Component classification (JEDEC)

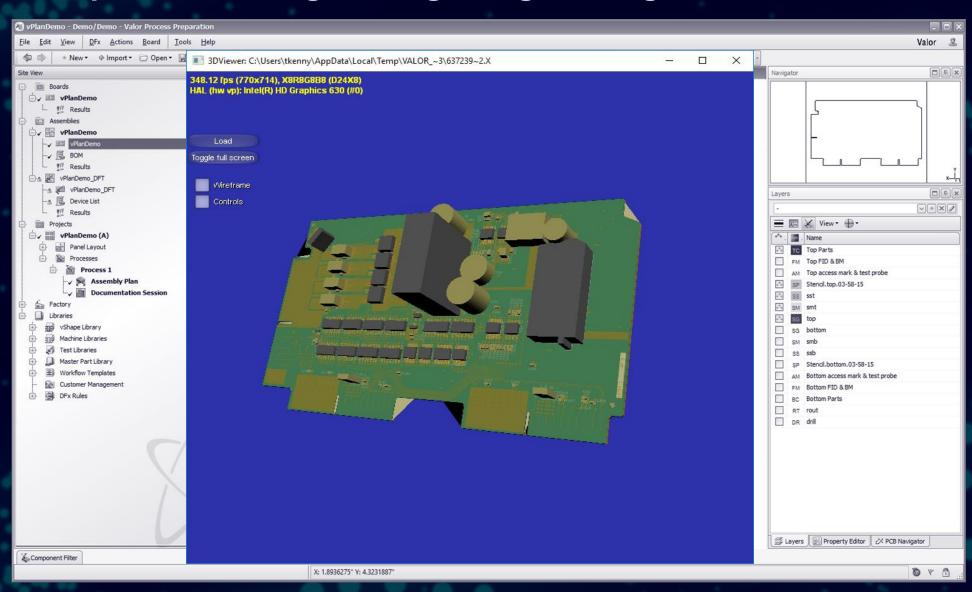
Enables accurate virtual-prototype build

Shapes of alternate parts in the AVL can be easily compared for inconsistencies

(example: the parts provide the same electrical function, but require different pad layouts)



Harmonized process through a single engineering tool



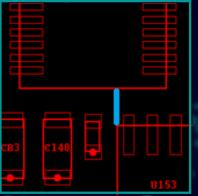
Harmonized process through a single engineering tool Design for Assembly

Customer Requirements

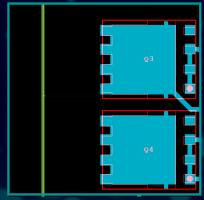
- Concurrent DFM
- Reduction of NPI Cycle Times
- Improved Process Yield
- Improved Quality

Comprehensive Set of Assembly Analysis

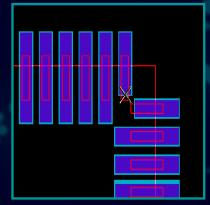
- +400 Assembly Level Checks
- Identifies issues that can affect yield, cost and reliability
- Identifies causers of scrap or extra handling costs
- Utilizes Valor Parts Library to identify solderability issues
- Automated Reporting



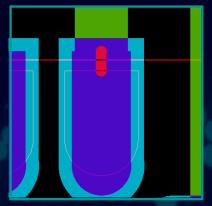
Component clearance requirements vary by type, orientation and placement machine



Toeprint too close to conveyed edge can be damaged by SMT gripper



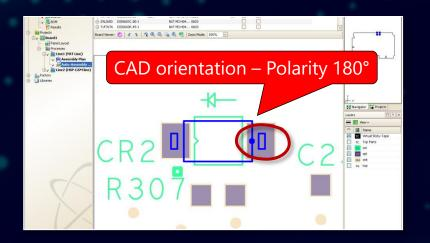
Pin overhanging soldermask can cause solder bridging



Insufficient heel distance will lead to a weak solder joint

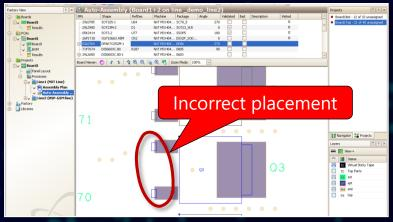


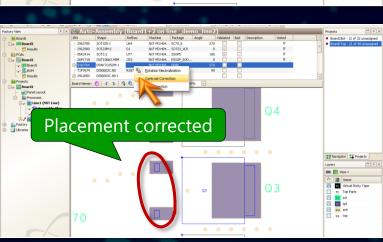
Harmonized process through a single engineering tool "Virtual Sticky Tape" – Offline placement simulation

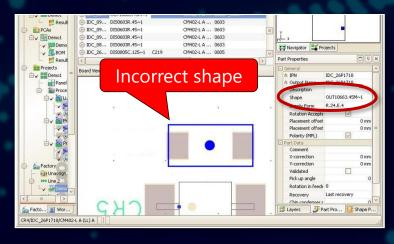


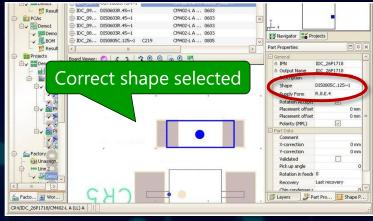
71F7676 DIS0603R.45-

Rotation neutralized and corrected



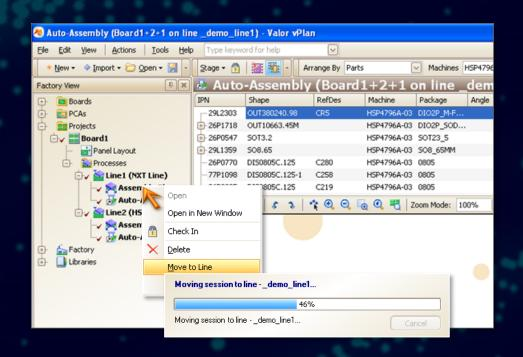


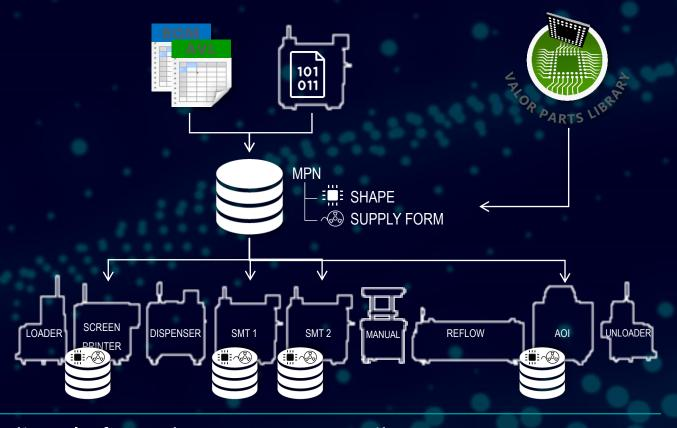






Harmonized process through a single engineering tool Auto Shape Generation of Machine Libraries





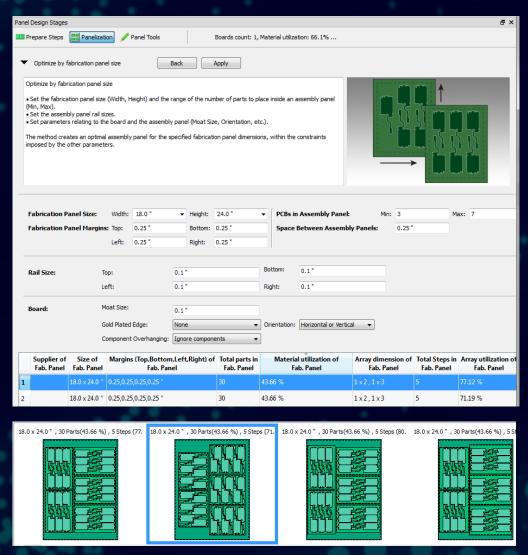
Part libraries can be created for each machine directly from the Master Parts Library

Native machine programs can also be imported and quickly converted into alternate machine format

Users can create/modify custom parameters to enhance part/shape data



Harmonized process through a single engineering tool Advanced Panel Design



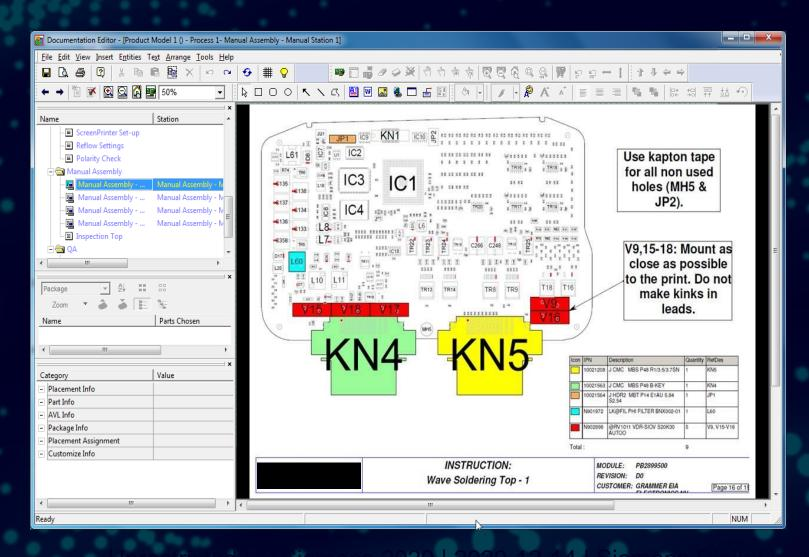
Advanced PCB Assembly panel design capabilities including editing, breakaway-tabs and copper balancing

Automated nesting of shapes to optimize material usage

"Step-and-Repeat" capability

Dimensioning

Harmonized process through a single engineering tool Documentation creation

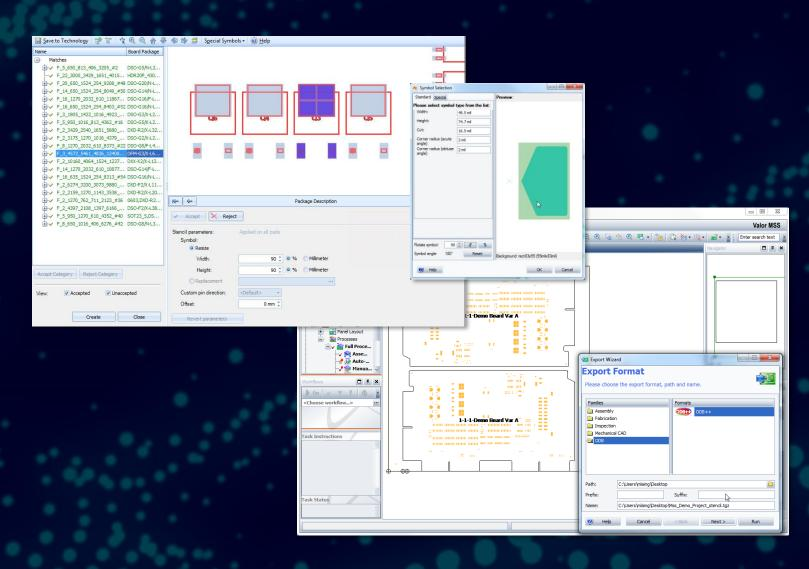


Built-in and user-defined templates for static and interactive documentation

Include any design, product model, SMT, Test, and other production information

Can include embedded images and files (e.g. JPG, PDF)

Harmonized process through a single engineering tool Stencil design

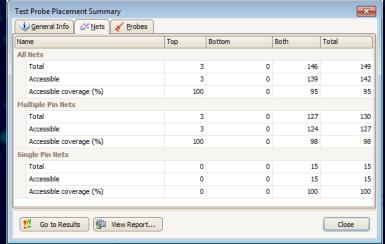


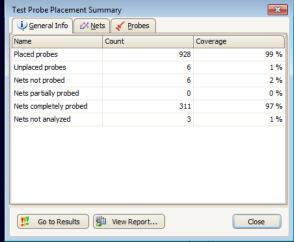
Automatically create stencils from product model

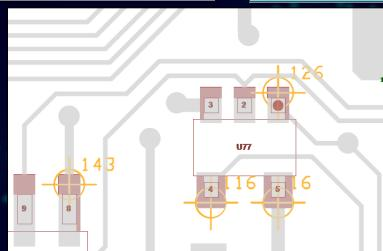
Customizable rules and aperture properties

Output to ODB++ or Gerber 274X

Harmonized process through a single engineering tool Complete testability analysis (DFT) of PCAs





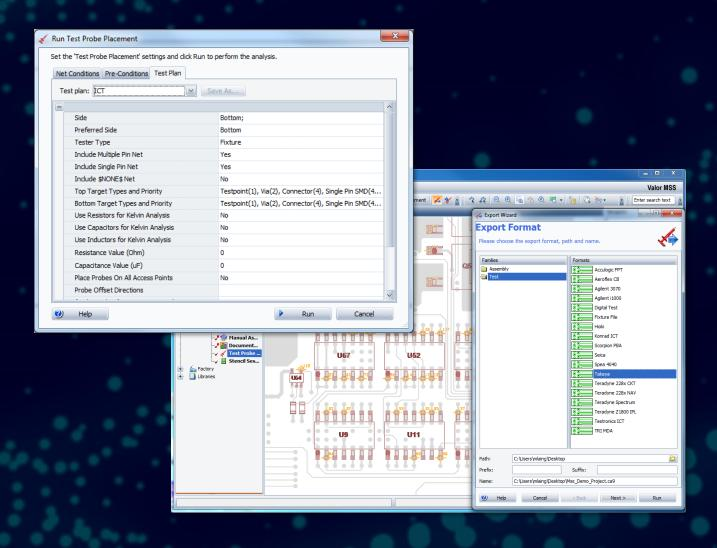


Identification of high-risk areas

Feedback to Design about inaccessible points

Comprehensive yield analysis to quantify testability

Harmonized process through a single engineering tool Tester and inspection programming



Automated test probe selection and positioning based on available access to each electrical node

Full reporting of placements including reason codes for inaccessible points

Leading industry tester formats supported

AOI & AXI tester programming

Planning and Scheduling Optimization **Enabling accurate scheduling at the planner level; Family Setups**



ONE-TIME SETUP

Line / Machine Configuration (Machine type/feeder types/# feeders)





REQUIRED

Products or "NC" Programs (IPNs/# assertions / tact time)

Parts Library (IPNs / Feeders / Machines)

Work orders for day / week / month (no. of products, due date)



ENGINE

Now this can be done at the planner level!!



OPTIONAL

Calendar (shifts / vacation / maintenance

Attributes (conveyor width / oven profile)

Material Stock (Line / Supermarket / Warehouse

INPUTS

Summary

Digitalize BOM Quoting

- > Optimize time for quoting to avoid making it the bottleneck
- > Increase quoting accuracy by direct Supply Chain connection

Accelerate NPI

- Decrease engineering lead-time and effort using single tool
- Eliminate redundant work with Learning Libraries & Automation

Increase line utilization


- > Increase through-put making first time right machine programs and rules driven automatic machine shape generation
- > Increase asset utilization looking for family setups

- Increase flexibility with easy conversion of machine programs and machine libraries from one machine brand to another
- > Secured project exchange between different production sites

Customers talk ... Does it work?







Solution

Valor Process Preparation Valor BOM Connector Valor Parts Library

Adopt automation solutions from Siemens to help quicken preparation times and streamline the quotation process.



Layout errors and incorrect assemblies

+10%

Accelerated SMT process

+30% Stencil preparation quicker

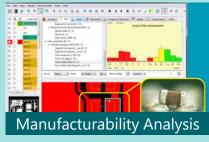




SOLUTION

Improved NPI time and cost, standardized engineering flow and tools, and improved global manufacturing flexibility

INTEGRATED SOLUTION: LEAN NPI





PCB Process Planning


40% ENGINEERING TIME SAVED

50%

NPI TIME SAVED

\$0.4M

ANNUAL SAVING







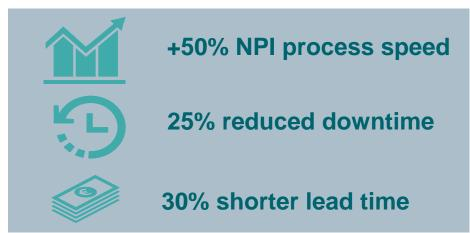
Solution

Valor Process Preparation

The entire NPI process runs smoother, more effective and much faster.

"We won 50% of our time. What we use to do in 2-3 days, we can do in 0,5-1 day, and half the manpower is required: operators that were used for repetitive tasks can now shift to more specialized tasks."

Minno de Roo, Director, Punthronix





What is next? Think About this ...

80% of manufacturing costs are materials

Good material management system can reduce material inventory with 1 to 3%

But... supply chain prices can vary up to 30%

So ...If 250K€ investment to reduce material inventory and save 1 to 3% on material cost, is a valid ROI argument

How about investing less than 20K€ to reduce 10% on material cost?



To improve is to change and to be perfect is to change often.

Winston Churchill



Contact

Jean Paul Dirven

jean-paul.dirven@siemens.com

+32 477 70 98 21